## The Energy Educator

### **ENERGY MANAGEMENT**

Year 1 2001

Walla Walla Public Schools 364 S. Park Walla Walla, WA 99362 Phone: 509-520-7987 Fax: 509-527-4553 Email: jbutenhoff@wwps.org

## **The Energy Management Program**

**Purpose:** To avoid wasting utilities in order to save money to be used for instructional needs.

## **Guiding Rules:**

- Do not interfere with the classroom instructional program.
- Do not light areas that are not in use.
- Do not heat or cool unoccupied areas. Establish and practice equipment shutdown procedures for daily and holiday savings.

#### Three Steps to Energy Savings

- 1. Turn off lights when you leave the room. Settings for Setback: Heating 55 Degrees
- 2. Turn off <u>all</u> electronic equipment at the end of the day.

Cooling 90 Degrees

3. Turn off or setback the thermostat every day.

(Fans set on Auto.)

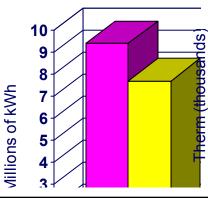
#### Special points of interest:

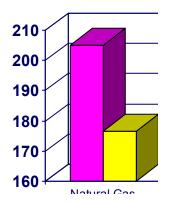
- Utilities Tracked: Electricity, Gas, Water/Sewer/Sanitation.
- There are three phases to the Energy Management Program:
   Management, Education and Accounting.
- The Walla Walla School District energy costs in 1998-99 were over \$800,000.00.
- The Energy Management Program is consulted by Energy Education Inc..
- Energy Education Inc. works for and with only K-12 public schools nation wide. They currently have over 300 contracts.
- There are currently 4 schools in the state of Washington under contract with E.E.I..
- There was a total reduction of \$105,000 in energy costs in the 1st year of the Energy management program.
- The positive spirit and accountability of the Energy Manager, Principals, Custodians and Teachers will contribute to the success of the program.
- Energy efficiency is brought about by conservation strategies and technologies.
- People determine and control the use of energy.

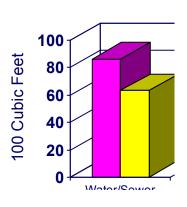


# Walla Walla Public School System Consumption Comparison (One Year)

Electricity Saved1,763,320 18.7% **Natural Ga** Saved 28,356 th 13.8% Water/Sev Saved 22,921 ( 26.6%







FULL PROGRAM SAVINGS				
	Adjusted	Actual	Cost	Percent
Building	<b>Building Cost</b>	Cost	Avoidance	Saved
ADMINISTRATION	\$42,684.57	\$35,910.55	\$6,774.02	15.87%
BERNEY ELEMENTARY	\$108,652.58	\$81,085.85	\$27,566.73	25.37%
BLUE RIDGE ELEMENTARY	\$120,525.28	\$98,750.45	\$21,774.83	18.07%
EDISON ELEMENTARY	\$61,928.38	\$47,226.18	\$14,702.20	23.74%
GARRISON MIDDLE SCH.	\$162,575.18	\$122,675.13	\$39,900.05	24.54%
GREEN PARK	\$109,079.98	\$91,575.10	\$17,504.88	16.05%
PAINE CAMPUS	\$62,642.33	\$42,777.35	\$19,864.98	31.71%
PIONEER MIDDLE SCH.	\$182,493.49	\$143,443.42	\$39,050.07	21.40%
PROSPECT POINT	\$120,391.36	\$93,749.11	\$26,642.25	22.13%
REFUNDS AND REBATES	\$49,068.83	\$0.02	\$49,068.81	100.00%
SHARPSTEIN	\$35,574.09	\$30,487.03	\$5,087.06	14.30%
SUPPORT SERVICES	\$46,907.44	\$40,451.74	\$6,455.70	13.76%
WALLA WALLA HIGH SCH.	\$640,268.02	\$471,373.50	\$168,894.52	26.38%
Grand Totals:	\$1,742,791.53	\$1,299,505.43	\$443,286.10	25.44%

 1st Year Savings

 Oct. 1999 - Sept. 2000

 ELECTRIC
 25.11%

 NATURAL\_GAS
 10.42%

 WATER
 26.21%

 Total:
 23.08%

FULL PROGRAM
SAVINGS
ELECTRIC 24.13%
NATURAL\_GAS 14.82%
WATER 36.33%
Grand Total: 25.58%