Community Outdoor Athletic and Activity Facilities Committee

EXECUTIVE SUMMARY AND RECOMMENDATION
JUNE 20,2023

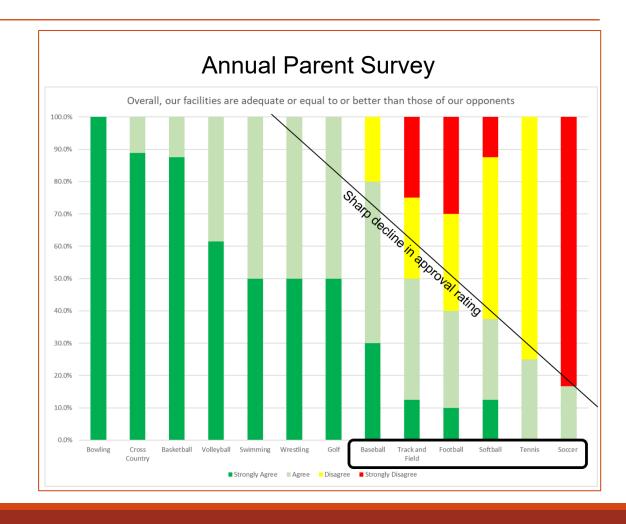
Celebrations and Challenges as it Relates to District Outdoor & Athletic Facilities

- ■The 2018 bond helped ensure classrooms, performing arts, fine arts, support areas and indoor extra-curricular spaces have all been brought up to current standards.
- As promised to voters, recent bond funds were not allocated towards any outdoor athletic or activity amenities or improvements.
- •For many, many years, rather than asking for voter-approved bonds or levies to improve outdoor athletic facilities, WWPS has leveraged community donations, Booster Club support and basic ed maintenance dollars to try and keep up with extracurricular facility improvements.
 - The district has invested over \$1.1M in basic ed dollars over the last four years alone trying to maintain/improve athletic facilities.
- •Despite these efforts, WWPS' outside athletic and activity facilities have fallen significantly behind every school in the league. As a result, most of the district's exterior athletic components are in need of substantial renovations or improvements in order to maintain safe, adequate and comparable access.

March 2023: Coaches & Parents Address the School Board

Since 2019, WWPS coaches, advisors and staff have been meeting regularly to review current amenities, research league and regional facilities, review parent and athlete feedback and prioritize improvements necessary for student participants.





Independent Athletic and Activity Community Advisory Group Formed

- •20-member Committee developed consisting of a broad cross section of parents, alumni, community and business leaders
- Convened 6 different times over the course of the spring to deeply research, review and deliberate the committee's charge:

"Walla Walla Public Schools requests the Committee to convene regularly to complete the work necessary to undergo the technical review and analysis in order to deliver long-term outdoor athletic and activity planning direction for administration.

The committee was tasked to deliver a final recommendation to the Superintendent no later than June 20, 2023. The recommendation will consist of capital improvement recommendations to outdoor athletic and activity facilities, accompanying cost estimates to perform the work, and potential funding mechanisms sufficient to address the list of improvements."



ATHLETIC & ACTIVITY FACILITIES REVIEW







Community leaders team with district to find solutions to address aged outdoor athletic & activity facilities needs

Some of Walla Walla's most prominent business, community leaders, parent representative and alumni have stepped up to volunteer to serve on the district's Outdoor Athletic and Activity Facility Committee to work with the community to find solutions to improve the district's outdoor athletics and activities facilities. This spring the district is putting the finishing touches on the historic 2018 bond program which focused on indoor facilities needs and now the district is shifting its focus to outdoor spaces.

"As promised, our highly successful 2018 bond program focused on taking care of classrooms, science labs, performing arts, fine arts, and other indoor critical facility needs across the district, said Superintendent Dr. Wade Smith. "This is what our voters told us to focus on and that is exactly what we did. However, that does not mean the need to address outdoor amenities went away."

A comprehensive analysis of facility comparisons and

research has been performed of all district schools in the Mid-Columbia Conference (MCC). Committee members are reviewing this study, conducting additional research and prioritizing needs. They are also charged with identifying costs to make improvements, researching funding options and providing a recommendation to the school district.

We have a lot of work ahead of us.
Our focus will be to develop pragmatic improvement solutions that attempt to deliver equitable and comparable outdoor athletic and activity facilities with similar-sized schools to maximize student access, safety, engagement and pride.

-Committee Chair Don Davis.

Committee Membership

Name	Affiliation
Doug Hayes	Soccer, Track, MS FB
Scott Shields	Soccer, FB
Julio Tapia	Youth Soccer
Stephenie Bowen	Softball
Lawson Knight	Soccer, Track
Dewight Hall	Softball, Baseball
Denise Isenhower	Tennis
Kelly Belcher	Baseball, Football
Robert King	Soccer, Football, Track, Baseball, Booster Club Treasurer
Mark Thompson	At Large
Mike Monahan	At Large
Phil Shivell	Football, Track
Scott Krivoshein	At Large
Stacy Bergevin	Softball
(Chair) Don Davis	Parent, Booster Club President
(Vice-Chair) Andy Coleman	City Representative
Colby Burke	Soccer, Softball, Booster Club Secretary
Tim Wooster	JROTC
Jaime Tiscareno	Youth Soccer
Support/Advisory Members	
Dr. Wade Smith	Superintendent
Heath Gardner	Consultant
Chris Ferenz	Athletic Director
Robert Foster	Facilities Director
Michael Kay	Former Director/Advisor
Dean Lodmell	Volunteer Consultant
Kathy Mulkerin	School Board Representative

Highlights of Core Committee Charge

The committee's recommendation must include a thorough review of current outdoor athletic and activity facility amenities and conditions across the district's middle schools and high school campus, and:

- 1. Compare and contrast WWPS outdoor athletic and activity facilities to similar-sized schools in our athletic league/region
- 2. Research and report funding mechanisms utilized by league/regional schools
- 3. Provide pragmatic capital improvement solutions that attempt to deliver equitable and comparable outdoor athletic and activity facilities with similar-sized schools. In doing so, prioritize outdoor athletic and activity facility improvements considering the following criteria in the recommendation:
 - Those that maximize student and spectator safety; those that are deemed most deficient from comparison schools; those that maximize student access, engagement and involvement; those that promote community and stakeholder access and use; those that address current and future programming needs; those that promote regional hosting of events, providing positive economic impact; and those that minimize instructional time loss for students

Charge #1: Compare and contrast WWPS outdoor athletic and activity facilities to similar-sized schools in our athletic league/region

- •The Committee performed deep analysis of all middle and high school programs across the league.
 - Richland (Hanford High School & Richland High School),
 Kennewick (Kamiakin High School, Kennewick High School & Southridge High School), Pasco (Pasco High School & Chiawana High School) and Hermiston High School.
 - Analyzed core facilities including Football, Tennis, Soccer, Baseball/Softball and Track amenities



















on

Kennewic

Richland

Southridge

Multipurpose Stadium Facility (Track, Football, Soccer, Lacrosse & Community)

School	Stadium Location(s)	Bond/Levy Funded	Lights	Artificial Turf	Bleacher Capacity	Restrooms	Locker Rooms	Concessions
Hanford	(2): High School + Fran Rish	٧	٧	٧	2,200	٧	٧	٧
Richland	Fran Rish	٧	٧	٧	9,000	٧	٧	√
Kamiakin	(2): High School + Lampson	٧	٧	٧	2,500	٧	٧	V
Kennewick	(2): High School + Lampson	٧	٧	٧	7,000	٧	٧	V
Southridge	(2): High School + Lampson	٧	٧	٧	7,000	٧	٧	V
Pasco	Edgar Brown	٧	٧	٧	5,300	٧	٧	V
Chiawana	(2)High School +Edgar Brown	٧	٧	٧	5,300	V	٧	٧
Hermiston	High School	Grant & Private Funds	٧	٧	2,500	٧	٧	٧
Walla Walla	Borleske (off site)	~\$100K/yr. fee to operate	٧	0	2,000	٧	0	٧

Hanford High School





Kamiakin High School



Richland High School





Kennewick High School (2 on-site stadiums)





Southridge HS (in addition to Lampson)





Chiawana (Edgar Brown & High School)





Pasco (Edgar Brown)





Hermiston





Walla Walla (Borleske)





Walla Walla Soccer






Soccer Facilities

School	Artificial Turf Competition Fields	Bond/Levy Funded	Lights		
Hanford	√ (Two Fields: One Grass and One Turf)	٧	٧		
Richland	V (Two Fields: One Grass and One Turf)	٧	٧		
Kamiakin	V (Two Fields: Both Turf)	٧	٧		
Kennewick	v (Two Fields: Both Turf)	٧	٧		
Southridge	V	٧	٧		
Pasco	V	٧	٧		
Chiawana	v (Two Fields: Both Turf)	٧	٧		
Hermiston	V	٧	٧		
Walla Walla	0	0	0		


Hanford High School Soccer Example





Tennis Facilities

School	Location	Number of Courts	Bond/Levy Funded	Lights	Bleachers
Hanford	High School	8	٧	٧	٧
Richland	High School	8	٧		٧
Kamiakin	High School	8	٧		٧
Kennewick	High School	8	٧		
Southridge	High School	8	٧	٧	٧
Pasco	High School	8	٧		
Chiawana	High School	8	٧	٧	٧
Hermiston	High School	4	٧	٧	٧
Walla Walla	High School	5	0		0



Richland

Hanford HS

Pasco HS

Chiawana

Hermiston











Walla Walla High School













Baseball & Softball

School	Baseball Lights	Softball Lights
Hanford	٧	٧
Richland	٧	٧
Kamiakin	٧	٧
Kennewick	٧	٧
Southridge	٧	٧
Pasco	٧	٧
Chiawana	٧	٧
Hermiston	٧	٧
Walla Walla	0	0






Walla Walla Baseball and Softball players miss a combined 100 days of class time in the spring

Track Facilities

School	Bond/Levy Funded	Lights	Spectator Seating	Restrooms	Announcing & Timing Booth
Hanford	٧	٧	٧	٧	٧
Richland	٧	٧	٧	٧	٧
Kamiakin	٧	٧	٧	٧	٧
Kennewick	٧	٧	٧	٧	٧
Southridge	٧	٧	٧	٧	٧
Pasco	√	٧	٧	٧	٧
Chiawana	٧	٧	٧	٧	٧
Hermiston	Grant & Private Funds	٧	٧	٧	٧
Walla Walla	Private Funds and District Basic Ed Funds	0	0	0	0





Middle School Track Comparisons

District	School	Bond/Levy Funded	All Weather Track
Richland	Chief Joseph	V	٧
	Enterprise	V	٧
	Leona Libby	V	٧
	Carmichael (At Fran Rish)	V	٧
Kennewick	Chinook	V	٧
	Desert Hills	V	√
	Highland	V	٧
	Horse Heaven	V	٧
	Park	V	٧
Pasco	Mcloughlin	V	٧
	Ochoa	V	٧
	Reynolds	V	٧
	Stevens	V	٧
Walla Walla	Pioneer	0	0
	Garrison	0	٧





weather track



JROTC – Raiders Course



The lack of a JROTC Raider Course does not allow our students to train and compete in numerous events

Charge #2: Research and report funding mechanisms utilized by league/regional schools

The primary funding mechanisms utilized by regional and league schools to make larger scale athletic improvements over the last two decades have been bond/levy funded improvements. The Committee found only one exception in Hermiston, where the Kennison Field Renovation Project was primarily paid for by grants, municipal donations and private fundraising in 2012

Primary Funding:

- Kennewick:
 - 2019, 2015, and 2009 Bond/levies
- •Richland:
 - 2017, 2013 and 2003 Bond/levies
- Pasco
 - 2023, 2017 and 2005 Bond/levies
- Hermiston
 - 2019 Bond, 2012 Fundraising and 2008 Bonds











Committee's Unanimous Conclusion: Transition Away From Borleske

•While Borleske has served the district's needs for nearly a century (1926), the committee found it is long overdue to transition away from the facility in order to address a much needed <u>multi-</u> <u>sport/multi-use complex approach</u> - where football, soccer, track, marching band and other youth/community activities can access and participate year-round on an artificial turf field in order to maximize utilization and participation.



Other Key Findings:

- As Whitman and the Sweets continue to enhance the baseball field amenities, it becomes more problematic and prohibitive to convert the baseball stadium into a football field for 5 varsity games per year. The use of Borleske costs the district \$100,000 per year in fees and associated costs (\$5,000 a football quarter).
- Whitman desires ownership of the complex in order to support baseball enhancements and further investments.
- The locker rooms were condemned nearly 50 years ago so teams are forced to change in busses, batting cages and a small community meeting room.
- The field is not accessible for practice or other athletic performances as such use would damage the grass for spring and summer baseball.
- The spectator experience has become compromised as additional baseball safety enhancements are made.
- Spectator restrooms, concessions and ADA access is limited.

Charge #3: Provide pragmatic capital improvement solutions that attempt to deliver equitable and comparable outdoor athletic and activity facilities with similar-sized schools

Committee Identified Priority Needs:

- •Construct an adequate multi-purpose complex that complements the current Klicker track that can accommodate soccer, football, marching band, cheer/dance, lacrosse, PE, youth sports, permit year-around field utilization, and be sufficient to host playoff competition and events for regional schools
- Consistent with every school in our league, install artificial turf playing surfaces to maximize field utilization, participation and post season play
- Replace failing 60yr old original tennis courts at WaHi and relocate the new tennis/pickle ball courts to Murr Sports Park for improved community access
- Repair the 43yr old Garrison tennis courts (Chubb Courts) and resurface the 20yr old track
- •Install an all-weather track at Pioneer for athlete, school and community access
- Consistent with all league schools, install low spill/low glare outdoor lighting for early evening play in order to minimize instructional loss and maximize family participation for baseball and softball players
- Provide adequate access to restrooms and locker rooms for high school athletes
- Construct a JROTC "raider course" for student, first responder and community use
- Ensure facility improvements support hosting of regional and community events for local economic impact

Committee Deliberations

- We've Contemplated Three Different Models
 - "Extended, 2-phase Plan"
 - Relies on 2, 4-year levies to address core facility requirements that meet the minimum threshold of the committee's charge to deliver comparable facilities. Addresses the multi-sport complex first. All other improvements delayed until 2028-29 after 2nd levy approval.
 - "Comparable Plan"
 - Relies on a one-time, 38 cent short-term levy(6yr), to address core facility requirements that meet the minimum threshold of the committee's charge to deliver comparable facilities.
 - "Comprehensive Plan"
 - Relies on a one-time, 49 cent short-term levy(6yr), to address core facility requirements with additional enhancements.

Committee <u>Does Not Recommend</u> the Extended 2-Phase Plan

- Drawbacks to the Extended 2-Phase Approach
 - Requires 2 consecutive levies and 8 years of tax collections
 - Delays most of the projects out until at least 2028-29
 - Inflation results in more expensive projects, costing taxpayers more
 - Results in phasing challenges

4 Year Levy: February 2024 Election and Replacement Levy February 2028

Improvements	Summer 2024	2024-25 School Year	2025-26 School Year	2026-27 School Year	2027-28 School Year	Summer 28	2028-29 School Year
General	Finalize Funding, Prep, Pre-order and Bids						
Tennis					L		Construct Tennis Courts
Tennis					e		at Murr (Fall)
L .		Construct Throwing					
Track		Events Area	Utilize Throwing Events		V		Finalize Throwing Events
JV Soccer					У	Improve Multi- use JV Field	Occupy Multi-use JV Field for Soccer
		Construct West Field					
		Bathrooms and Team					
West Field Restrooms and		Room (Available by			R		
Team Room		spring)					
					e	Grant	
						Application (June	Baseball and Softball
Softball/Baseball Lights					n	25 Award)	Lights
					e		
		Finalize contracts, orders					
Multi-Sport Stadium		permits and Permitting	Stadium Construction	Occupy Stadium	W		
West Multi Use Field						Artificial Turf	
					a		
JROTC Raider Course							Construct Raider Course
Garrison West Tennis							
Courts							Construct Tennis Courts

Committee Recommends "Comparable" or "Comprehensive" Plan

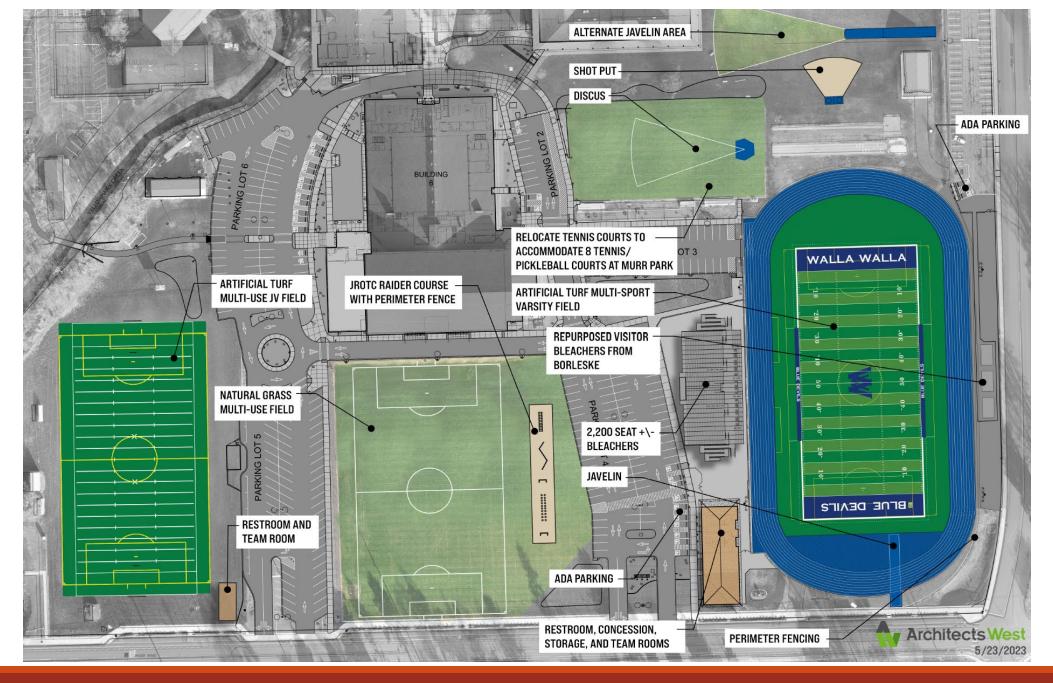
- Relies on a one-time short-term levy (at either 38 cents or 49 cents)
- Both deliver on core facility improvements over a 2 year construction window
- Projects completed by fall 2026

Improvements	Summer 2024	2024-25 School Year	2025-26 School Year	2026-27 School Year
	Finalize Funding, Prep,			
General	Pre-order and Bids			
		Construct Tennis Courts		
Tennis		at Murr(Spring Start)	Occupy Tennis	
		Construct Throwing		
Track		Events Area	Utilize Throwing Events	
		Improve Multi-use Grass		
Multi Use Grass Field		Field		
		Construct Bathrooms		
		and Team Room		
Multi-Use JV Field		(Available by spring)		Artificial Turf Install
		Grant Application (June	Install Lights- Baseball	
Softball/Baseball Lights		25 Award)	and Softball	
		Finalize contracts,		
		orders, permits and		
Multi-Sport Stadium		Permitting	Stadium Construction	Occupy Stadium
JROTC Raider Course		Construct Raider Course		

"Comparable Plan" Recommendation

- Addresses core facility requirements that are furthest behind league standards
- Addresses priority needs identified by coaches, parents and athletes
- Provides pragmatic solutions and approaches to improvements
- Includes local/state grants and appraised Borleske value
- Relies on a one-time short term, \$0.38 levy


Wa-Hi Multi Sport Complex	\$ 8,918,476
Wa-Hi JV Field Artificial Turf w/ Restrooms & Team Room	\$ 2,174,389
Wa-Hi Tennis/Pickle Ball Courts	\$ 1,086,342
Pioneer All Weather Track	\$ 1,523,216
Garrison Track Repair and Resurface	\$ 382,406
Garrison Tennis Repair and Resurface (Chubb Courts)	\$ 34,302
Low Spill/Low Glare Softball/Baseball Lighting	\$ 925,989
JROTC Raider Course	\$ 213,052
Total Cost	\$ 15,258,172
Borleske Appraised Value	\$ 400,000
Local and State Grants	\$ 550,000
6 yr Levy @ \$0.38	\$ 14,275,947
Total Revenue	\$ 15,225,947



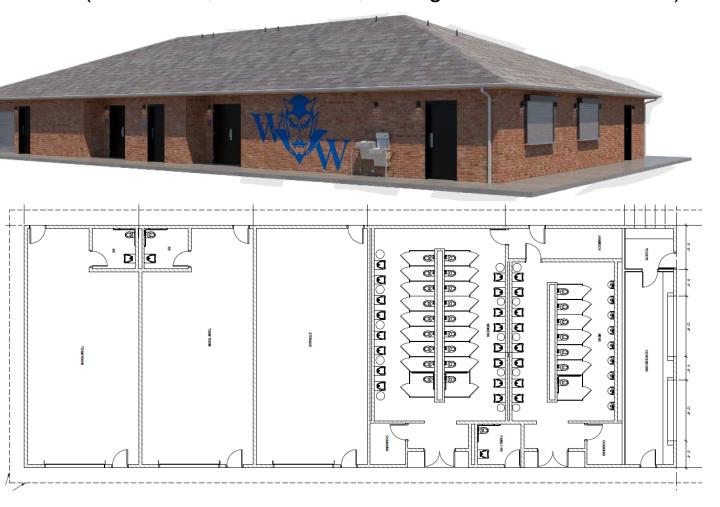




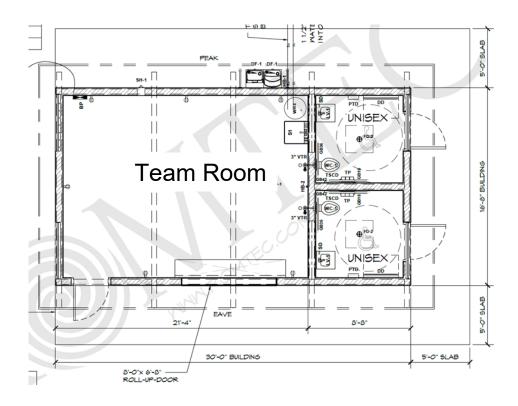




Varsity Multi-Sport Building (Restrooms, Concessions, Storage and 2 Team Rooms)



JV Field Restroom and Team Room





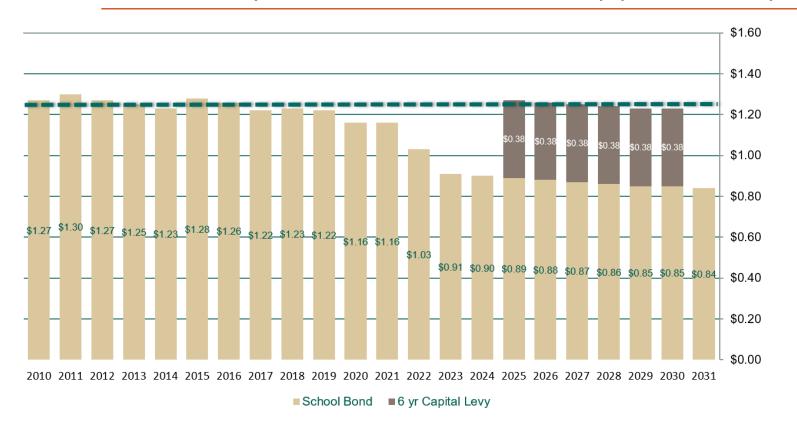
Murr Sports Park





"Comparable Plan" (\$0.38/\$1,000)

Also comparable to tax rates approved by voters in 2018



	\$275,000 Assessed Home (Avg. Taxable Home Value per city- data.com)	\$411,000 Assessed Home (Median Home Resale Price per EWU Data)
Levy Rate at \$0.38	\$8.71/month (\$105/yr)	\$13.02/month (\$156/yr)
Levy Rate at \$0.49	\$11.25/month (\$135/yr)	\$16.75/month (\$201/yr)

"Comprehensive Plan"

- In addition to the core components in the "Comparable Plan," the "Comprehensive Plan" includes:
 - Multi-sport Complex
 - Includes 800 additional seating capacity in the multi-sport complex(3,000 seats on home side)
 - Larger announcers/press box (12X50) vs (8x24) with elevator access
 - Permanent structure under bleachers (Equipment Storage, Sports Med/Trainer Room & Gear Room)
 - Low spill/low glare field lights on JV multi-sport field
 - Replaces 55yr old west tennis courts at Garrison MS (Cobain Courts)

Side by Side: Comparable vs Comprehensive

"COMPARABLE PLAN"

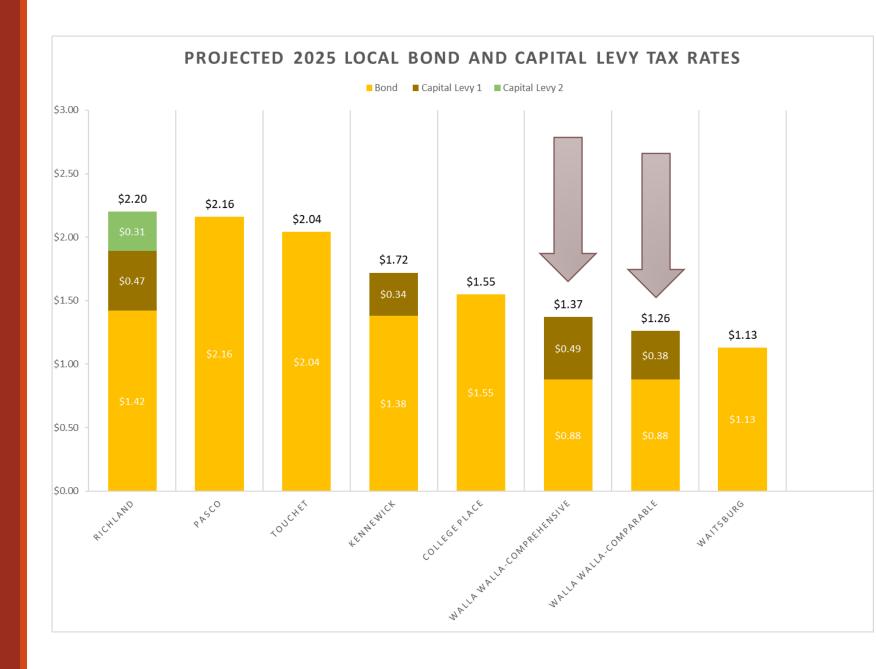
Wa-Hi Multi Sport Complex	\$ 8,918,476
Wa-Hi JV Field Artificial Turf w/ Restrooms & Team Room	\$ 2,174,389
Wa-Hi Tennis/Pickle Ball Courts	\$ 1,086,342
Pioneer All Weather Track	\$ 1,523,216
Garrison Track Repair and Resurface	\$ 382,406
Garrison Tennis Repair and Resurface (Chubb Courts)	\$ 34,302
Low Spill/Low Glare Softball/Baseball Lighting	\$ 925,989
JROTC Raider Course	\$ 213,052
Total Cost	\$ 15,258,172
Borleske Appraised Value	\$ 400,000
Local and State Grants	\$ 550,000
6 yr Levy @ \$0.38	\$ 14,275,947
Total Revenue	\$ 15,225,947

"COMPREHENSIVE PLAN"

Wa-Hi Multi Sport Complex: Includes 3,000 bleacher capacity, Larger	\$ 11,960,335
Announcers/Press Box with Elevator Access and Permanent	
Structure Under Bleachers (Equipment Storage, Sports Med Room	
& Gear Room)	
Wa-Hi JV Field Artificial Turf: Includes Low Spill/Low Glare Field	
Lights	\$ 2,749,291
Wa-Hi Tennis/Pickle Ball Courts	\$ 1,086,342
Pioneer All Weather Track	\$ 1,523,216
Garrison Track Repair and Resurface	\$ 382,406
Garrison Tennis Repair and Resurface(Chubb Courts and West Court	
Replacement)	\$ 585,336
Low Spill/Low Glare Softball/Baseball Lighting	\$ 925,989
JROTC Raider Course	\$ 213,052
Total Expenses	\$ 19,425,968
Borleske Appraised Value	\$ 400,000
Local and State Grants	\$ 550,000
6 yr Levy @ \$0.49	\$ 18,448,000
Total Revenue	\$ 19,398,000

Wa Hi Multi Sport Complay: Includes 3 000 bleacher congeity I argan \$ 11 060 225

Remains one of the region's lowest bond/capital tax rates



Final Committee Recommendation

•"There has not been a more important time in our district's history that we ensure our children are engaged, active and connected with each other. As a community, we have stepped up with the 2018 bond improvements and fully met the needs of students who find their passion with music, theater, arts, and sciences. Now is the time to address the need of over 1,000 of our children whose connection, character development and pride is honed on the field, on the court, on the track, on the course and on the pitch"

-Outdoor Athletic and Activity Facilities Committee

- It is Recommend Administration and School Board perform outreach and engagement to determine which of the two approaches (Comparable or Comprehensive) most resonates with stakeholders when taking into account scope and tax sensitivity.
- Based on feedback, include either the Comparable or Comprehensive short-term capital levy plan on the February 2024 ballot to accompany the district's EP & O renewal levy.

More Information: www.wwps.org/oaafc

•Questions?



Committee Membership Name Affiliation Soccer, Track, MS FB Doug Hayes Scott Shields Soccer, FB Youth Soccer Julio Tapia Stephenie Bowen Softball Lawson Knight Soccer, Track Softball, Baseball Dewight Hall Denise Isenhower Tennis Baseball, Football Kelly Belcher Soccer, Football, Track, Baseball, Booster Club Treasurer Robert King Mark Thompson At Large Mike Monahan At Large Phil Shivell Football, Track Scott Krivoshein At Large Stacy Bergevin Softball Parent, Booster Club President (Chair) Don Davis (Vice-Chair) Andy Coleman City Representative Colby Burke Soccer, Softball, Booster Club Secretary Tim Wooster JROTC Jaime Tiscareno Youth Soccer Support/Advisory Members Superintendent Dr. Wade Smith Heath Gardner Consultant Chris Ferenz Athletic Director Robert Foster Facilities Director Michael Kay Former Director/Advisor Dean Lodmell Volunteer Consultant Kathy Mulkerin School Board Representative