# Walla Walla Public Schools Outdoor Athletic and Activity Facilities Presentation

CHRIS FERENZ, AD / ERIC HISAW, TRACK / BRYAN EGGART, TENNIS / ARCH MCHIE, SOFTBALL / GREG LUPFER, FOOTBALL / DANA EVANS, SOCCER / JILL MELIAH, PARENT



#### Celebrations and Challenges

- •The 2018 bond has helped ensure our classrooms, performing arts, fine arts, support areas and indoor extra-curricular spaces have all been brought up to current standards. Thank you community!
- As promised to voters, recent bond funds were not allocated towards any outdoor athletic or activity amenities or improvements.
- •Rather than asking for voter-approved bonds or levies to improve outdoor athletic facilities, WWPS has leveraged community donations, Booster Club support and basic ed maintenance dollars to try and keep up with extra-curricular facility improvements.
  - The last time bond/levy dollars were used for outside athletic improvements on any campus was when the high school was originally constructed over 60 years ago.
- •Despite these alternative funding streams, WWPS' outside athletic and activity facilities have fallen significantly behind every school in our league. As a result, most of our exterior athletic components are in need of substantial renovations or improvements in order to maintain safe and adequate facilities.

#### Significant Research and Review

- Since 2019, WWPS coaches and staff have been meeting regularly to review our current amenities, research league and regional facilities, and prioritize improvements necessary for our student participants.
- A comprehensive analysis of facility comparisons and research has been performed of all district schools in our league.

#### High Schools in Our League

- Richland
  - Hanford High School
  - Richland High School
- Kennewick
  - Kamiakin High School
  - Kennewick High School
  - Southridge High School

- Pasco
  - Pasco High School
  - Chiawana High School
- Hermiston
  - Hermiston High School



















Kamiakin



### Outdoor Facility Comparisons at-a-glance


- Football
- Tennis
- Soccer
- Baseball / Softball
- Track



#### Football Facilities

School	Stadium Location(s)	Bond/Levy Funded	Lights	Artificial Turf	Bleacher Capacity	Restrooms	Locker Rooms	Concessions	
Hanford	(2): High School + Fran Rish	٧	٧	٧	2,200	٧	٧	<b>V</b>	
Richland	Fran Rish	٧	٧	٧	9,000	٧	٧	٧	
Kamiakin	(2): High School + Lampson	٧	٧	٧	2,500	٧	٧	٧	
Kennewick	(2): High School + Lampson	٧	٧	٧	7,000	٧	٧	<b>\</b>	
Southridge	(2): High School + Lampson	٧	٧	٧	7,000	٧	٧	٧	
Pasco	Edgar Brown	٧	٧	√	5,300	٧	٧	<b>∨</b>	
Chiawana	(2)High School +Edgar Brown	٧	٧	٧	5,300	٧	٧	٧	
Hermiston	High School	Grant & Private Funds	٧	٧	2,500	٧	٧	٧	
Walla Walla	Borleske (off site)	~\$100K/yr fee to operate	٧	0	2,000	٧	0	٧	

# Hanford High School (in addition to Fran Rish)



\$6M Recent Upgrade





#### Richland High School










# Kamiakin High School (in addition to Lampson)




# Kennewick High School (2 on-site stadiums)







## Southridge HS (in addition to Lampson)
















## Pasco (Edgar Brown)











#### Chiawana (Edgar Brown & High School)







#### Hermiston







### Walla Walla (Borleske)












#### Tennis Facilities

School	Location	Number of Courts	Bond/Levy Funded	Lights	Bleachers
Hanford	High School	8	٧	٧	٧
Richland	High School	8	٧		٧
Kamiakin	High School	8	٧		٧
Kennewick	High School	8	٧		
Southridge	High School	8	٧	٧	٧
Pasco	High School	8	٧		
Chiawana	High School	8	٧	٧	٧
Hermiston	High School	4	٧	٧	٧
Walla Walla	High School	5	0		0





### Walla Walla High School











#### Soccer Facilities

School	Artificial Turf Competition Fields	Bond/Levy Funded	Lights
Hanford	√ (Two Fields: One Grass and One Turf)	٧	٧
Richland	√ (Two Fields: One Grass and One Turf)	٧	٧
Kamiakin	√ (Two Fields: Both Turf)	٧	٧
Kennewick	√ (Two Fields: Both Turf)	٧	٧
Southridge	V	٧	٧
Pasco	V	V	√
Chiawana	√ (Two Fields: Both Turf)	٧	٧
Hermiston	٧	٧	٧
Walla Walla			0

#### Hanford High School Soccer Example





#### Richland High School Soccer Example





#### Walla Walla Soccer



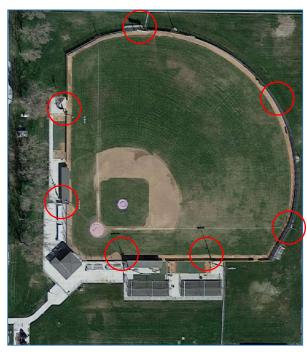




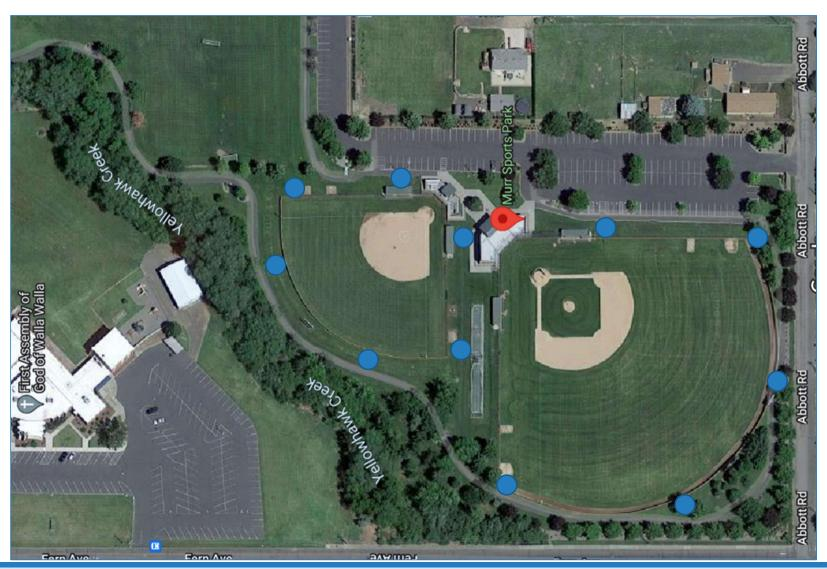
#### Baseball & Softball

School	Baseball Lights	Softball Lights
Hanford	V	٧
Richland	V	٧
Kamiakin	V	٧
Kennewick	٧	٧
Southridge	V	٧
Pasco	V	V
Chiawana	٧	٧
Hermiston	V	٧
Walla Walla	0	

## Pasco High School Lights Example







#### Track Facilities

School	Bond/Levy Funded	Lights	Spectator Seating	Restrooms	Announcing & Timing Booth
Hanford	٧	٧	٧	٧	٧
Richland	V	٧	٧	٧	٧
Kamiakin	V	٧	٧	٧	٧
Kennewick	٧	٧	٧	٧	٧
Southridge	V	٧	٧	٧	٧
Pasco	V	٧	√	٧	V
Chiawana	V	٧	٧	٧	٧
Hermiston	Grant & Private Funds	٧	٧	٧	٧
Walla Walla	Private Funds and District Basic Ed Funds	0	0	0	0

#### Track and Field



#### Middle School Track Comparisons

District	School	Bond/Levy Funded	All Weather Track
Richland	Chief Joseph	V	٧
	Enterprise	V	٧
	Leona Libby	V	٧
	Carmichael (At Fran Rish)	V	٧
Kennewick	Chinook	V	٧
	Desert Hills	٧	٧
	Highland	V	٧
	Horse Heaven	V	٧
	Park	٧	٧
asco	Mcloughlin	V	٧
	Ochoa	V	٧
	Reynolds	V	٧
	Stevens	V	٧
Valla Walla	Pioneer	0	0
	Garrison	0	٧



## Typical Middle School Track



# Pioneer Middle School Only gravel track in our entire league





#### JROTC – Raiders Course





Monkey Bars

















Traverse Wall

#### District General Fund Investments

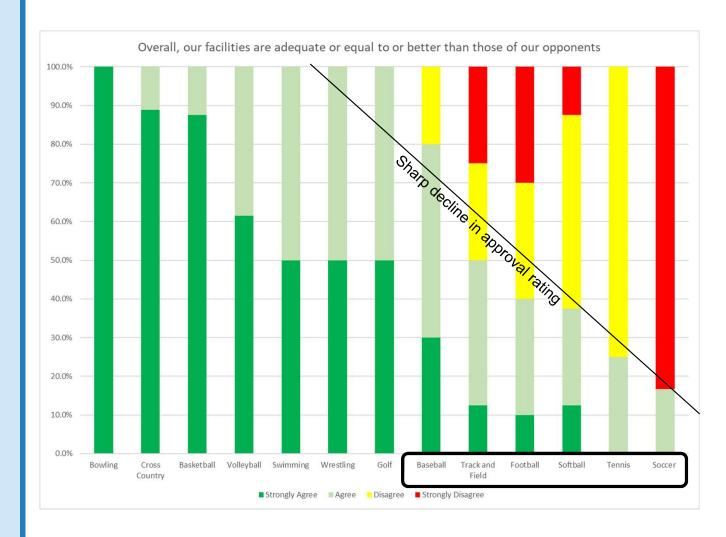
#### We Are Appreciative!

While the district has generously invested \$1.14M in outdoor athletic facility capital improvements in the last four years alone, this cont'd investment will not be near sufficient to address the significant facility upgrades needed.

2018-19			2019-20			2020-21		2021-22		
WaHi Tennis Court Resurface	\$	95,439	Baseball Hydroseed/grade	\$	55,410	Soccer Shed WaHi \$	87,230	Wind Screens Murr	\$	3,521
WaHi Soccer Score board	\$	6,899	GMS Track Repair	\$	54,614	Total FY 20-21 \$	87,230	Press Box Permits Baseb/Soft	\$	3,985
Baseball Irrigation	\$	12,634	WaHi Batting Cage Slab	\$	16,921			Electric For Soccer Shed	\$	12,064
WaHi Batting Cage	\$	7,468	Bleachers	\$	23,108			Scoreboard Murr	\$	3,160
GMS Track Repair	\$	7,078	GM Tennis Repair	\$	9,431			WaHi Baseball/Soft Bleachers	\$	182,963
GMS Grass Field Irrig Replace	\$	141,364	Baseball Field	\$	17,412			Baseball/Softball Press Boxes	\$	277,892
Total FY 18-19	9 \$	270,882	Baseball Fencing	\$	14,538			Baseball/Softball Bleacher Pad	s <u>\$</u>	77,008
			WaHi Soccer Fence	\$	9,735			Total FY 21-2	2 \$	560,593
			Baseball Site Prep	\$	6,042					
			Softball Site Improvements	\$	14,015					
			Total FY 19-	20 \$	221,226					

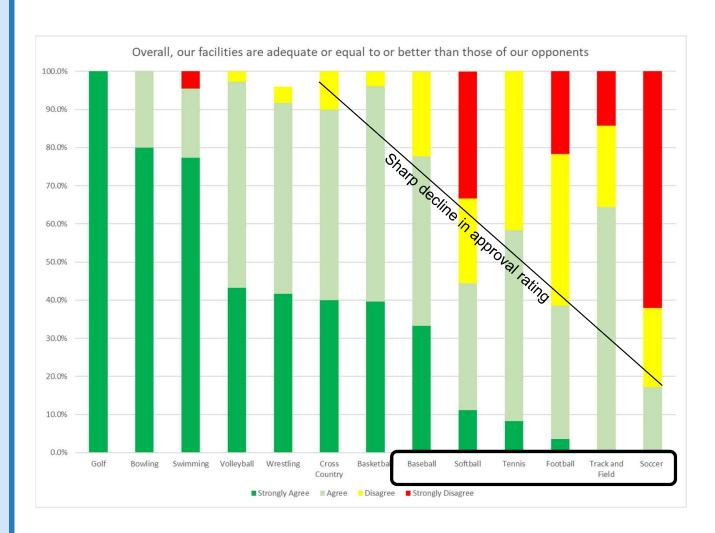


What are our parents of current athletes telling us on the annual parent survey?





What are our current student athletes telling us on the annual athlete survey?





#### What Are Some of Our Greatest Needs?

- Consistent with all other schools in our league, artificial turf playing surfaces to maximize field utilization, participation and safety
- Adequate multi-purpose complex that can safely accommodate track, football, soccer, youth sports and year-around field utilization
- Replace failing original tennis courts at WaHi and Garrison
- All-weather track at Pioneer for athlete, school and community access
- Outdoor lighting to minimize instructional loss so games can be started right after school and end by dusk/early evening
- Adequate access to restrooms and locker rooms
- Outdoor athletic facilities that promote increased student safety and involvement

#### Our Next Steps

- Develop an Independent Outdoor Athletic and Activity Facility Community Advisory Committee consisting of parents, community members and experts
  - Review, research and prioritize needs
  - Identity costs to make improvements
  - Investigate and propose funding options
- Provide committee progress update to school board in April
- Provide committee recommendation to the school board in May

